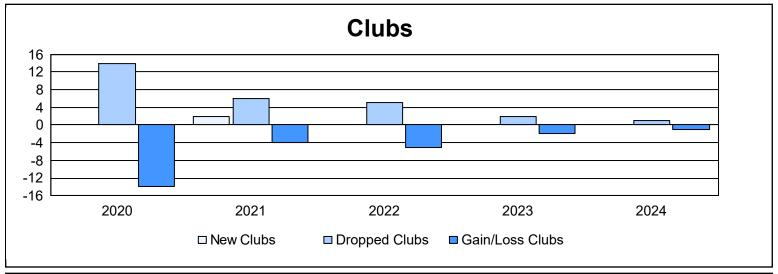
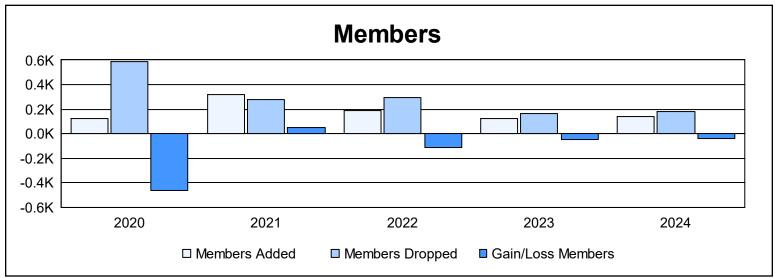
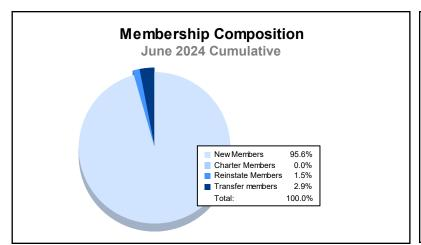
District O 2

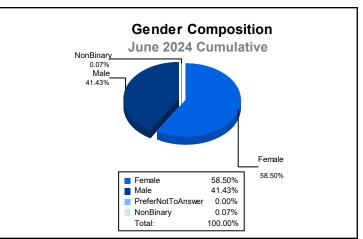
As of June 2024 Cumulative

Year	New Clubs	Dropped Clubs	Gain/ Loss Clubs	New Members	Charter Members	Reinstate Members	Transfer Members	Total Member Added	Total Members Dropped	Gain/ Loss Members
2019-2020	0	14	-14	107	1	5	10	123	584	-461
2020-2021	2	6	-4	261	47	3	10	321	274	47
2021-2022	0	5	-5	169	2	9	6	186	298	-112
2022-2023	0	2	-2	116	0	2	4	122	167	-45
2023-2024	0	1	-1	131	0	2	4	137	180	-43
Average	0	6	-5	157	10	4	7	178	301	-123









MBR0065 Page 2 of 2 8/14/2024 5:23:24PM